


Cambridge International Examinations Cambridge International Advanced Subsidiary and Advanced Level

GEOGRAPHY

Paper 3 Advanced Human Options INSERT

9696/32 May/June 2014

1 hour 30 minutes



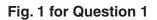
READ THESE INSTRUCTIONS FIRST

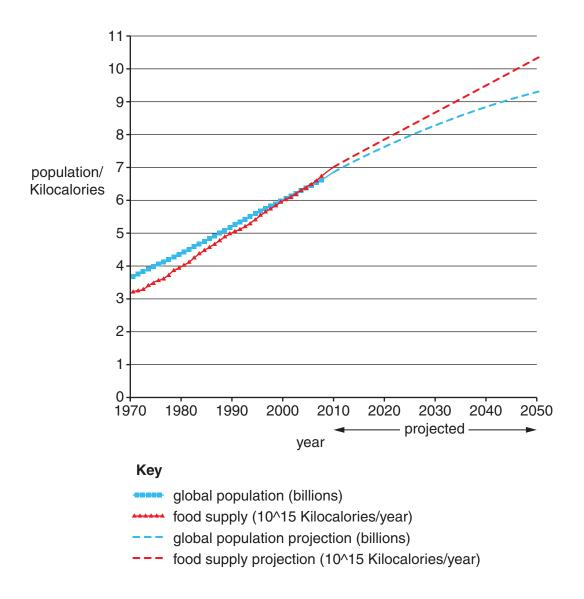
This Insert contains all the Figures and the Table referred to in the questions.

This document consists of 4 printed pages.



[Turn over





Global population and food supply, 1970–2050, actual and projected trends

Fig. 2 for Question 3

3

Cartoon about the generation of electricity




Fig. 3 for Question 5

Selected trade flows within the global south, 2008

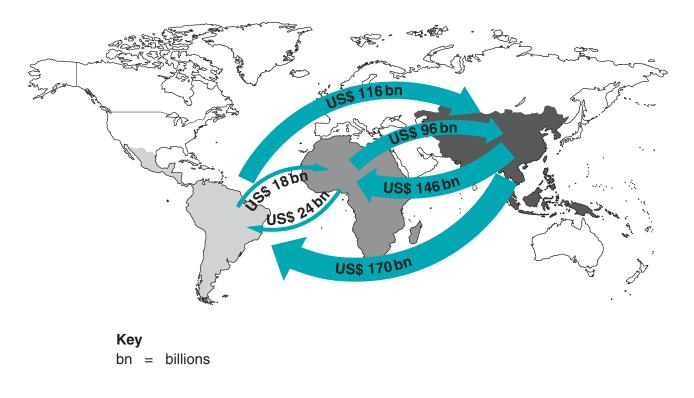


Table 1 for Question 7

4

Average inflows of foreign direct investment (FDI) to LEDCs in selected world regions, 1970–2009

| Period | FDI as percentage of world inflows | | |
|---------|------------------------------------|---------------------------------|------|
| | Africa | South and Central America | Asia |
| 1970–79 | 5.2 | 11.7 | 7.7 |
| 1980–89 | 2.6 | 8.4 | 14.2 |
| 1990–99 | 1.9 | 9.7 | 19.1 |
| 2000–09 | 3.0 | 8.6 | 17.8 |

Copyright Acknowledgements:

 Question 1
 Fig. 1
 © www.tasteofsustainability.com.

 Question 3
 Fig. 2
 © andysrant.com.

 Question 5
 Fig. 3
 © www.oecd.org.

 Question 7
 Table 1
 © www.unctad.org.

Permission to reproduce items where third-party owned material protected by copyright is included has been sought and cleared where possible. Every reasonable effort has been made by the publisher (UCLES) to trace copyright holders, but if any items requiring clearance have unwittingly been included, the publisher will be pleased to make amends at the earliest possible opportunity.

Cambridge International Examinations is part of the Cambridge Assessment Group. Cambridge Assessment is the brand name of University of Cambridge Local Examinations Syndicate (UCLES), which is itself a department of the University of Cambridge.

© UCLES 2014